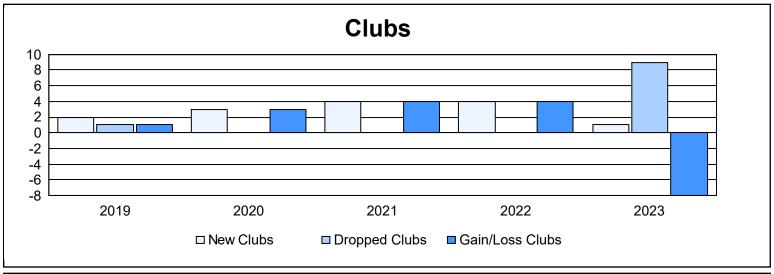
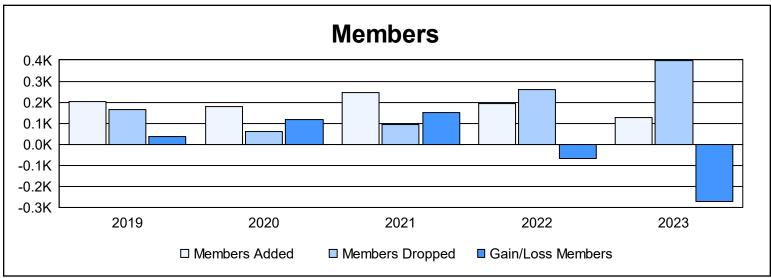
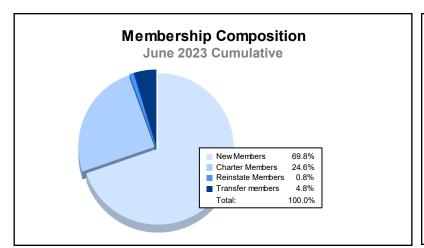
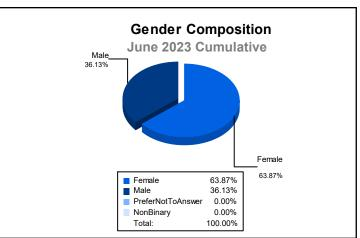
District E 3 As of June 2023 Cumulative

Year	New Clubs	Dropped Clubs	Gain/ Loss Clubs	New Members	Charter Members	Reinstate Members	Transfer Members	Total Member Added	Total Members Dropped	Gain/ Loss Members
2018-2019	2	1	1	147	49	0	5	201	163	38
2019-2020	3	0	3	96	83	0	0	179	62	117
2020-2021	4	0	4	132	110	1	1	244	94	150
2021-2022	4	0	4	70	114	1	8	193	259	-66
2022-2023	1	9	-8	88	31	1	6	126	399	-273
Average	3	2	1	107	77	1	4	189	195	-7









MBR0065 Page 2 of 2 10/6/2023 2:52:29PM